Changing Environment for Electric Efficiency

ACEEE Smart Energy Conference Presentation by Robert King, SPEER



Changing Utility Ecosystem

- Slowing growth, driven largely by EE
- Customer Choice: Restructuring of wholesale and retail markets
- Changing consumption patterns / load profiles driven by DER
- Moving beyond NEM to Value of DER
- Potential of AMI to support Big Data/IOT
- Changing expectations of consumers



Inexorable Trend in IOT

- Customers now pay to improve control, health and safety, connectedness, comfort and freedom, increase efficiency, reduce environmental impact.
- Changes the math for EE and DR M&V, aggregations.
- 10% of all customers have communicating thermostats, 40% of new homes have them installed,
- 16% of customers will purchase connected appliance in next 12-18 months.

Many Participants Large and Small





Laterally Scalable

- New Law of Multiplying Devices.....
 - 2007—10 million;
 - 2013-3.5 billion;
 - 2030-100 Trillion
- IPv6 expands available addresses to 340 Trillion, Trillion, Trillion URLs
- Platforms are emerging to manage these; Energy not necessarily the driving force.



Living in a Digital World

- Uber, the world's largest taxi company, owns no vehicles.
- Facebook, the world's most popular media owner, creates no content.
- Alibaba, the world's most valuable retailer, has no inventory.
- Airbnb, largest accommodation provider, owns no real estate.



Utility as a Platform

- Still Asset Managers but also Information Platform Companies
- Focus more on relationships than on control and management of internal resources
- Facilitate transactions between consumers and producers
- Value of Platform increases with users



Changing Utility Business Model

- Moving away from utility mandates and subsidies for EE to generalized financial incentives?
- Rates as price signals and decoupling?
- Paying a fair price for what we want instead of what we got?
- Incenting behaviors that emulate what would be expected of a competitive environment:
 - Continuous product and service expansion and improvements
 - Cost Reductions



SPEER Commission

- Addressing the Utility Business Model
- New Policy Project White Papers:
 - Aligning Utility Incentives with Increasing EE
 - Win-Win Utility Regulation
- The Internet of Things and Integration of Distributed Energy Resources



AMI Drives Energy Platform

- 50% of consumers have some form of advanced meter-data infrastructure.
- Meter Data Access has been achieved in most places with a wholesale/retail --for competitive electricity suppliers.
- Need Meter-Data Access for Other Third-Parties.
- Green Button Connect is Not Enough.

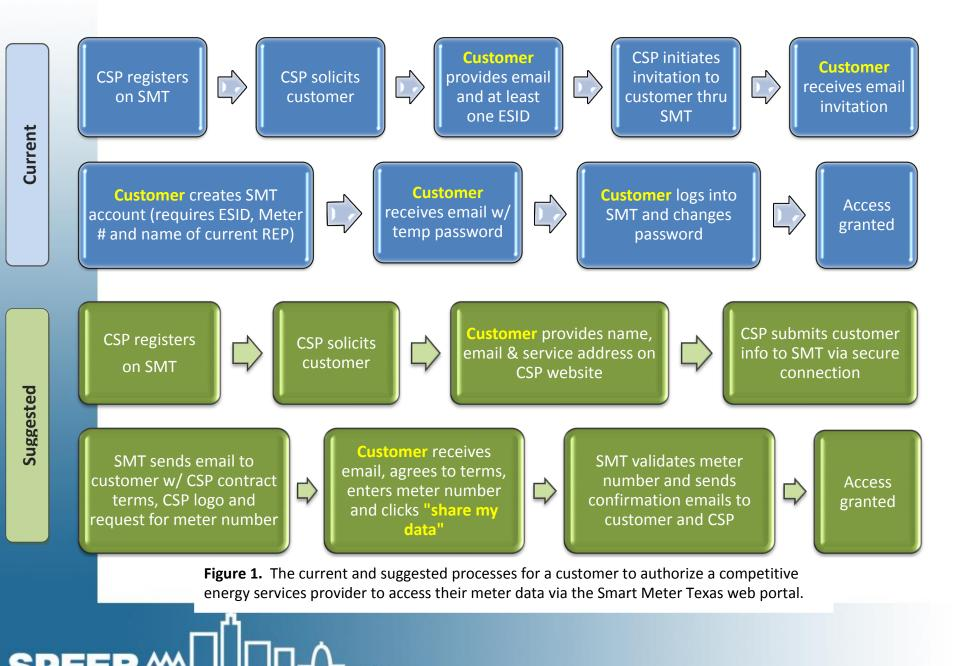


State Actions

- California "Click-Through" Working Group
- Pennsylvania Licensing Process
- Illinois Rate Cases
- NY REV Rate Cases
- MD Grid Modernization Docket
- Ontario Energy Ministry
- Smart Meter Texas Governance /Operation

 Work in Progress....





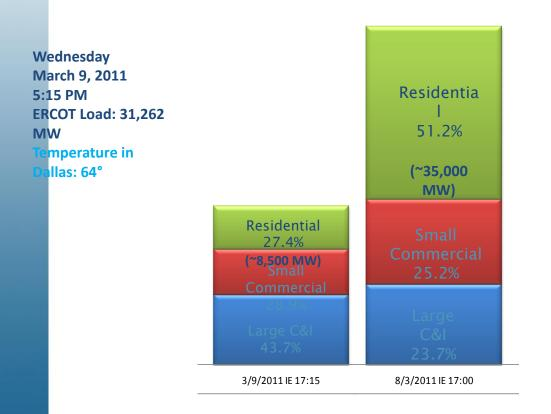
The South-central Partnership for Energy Efficiency as a Resource

Focus on Small Load Aggregation

- Residential and Small Biz, Weather Sensitive:
 - They vary seasonally
 - They are not like industrial loads
 - Their ability to provide load reduction depends on their load
 - The load depends on the weather
 - The capacity to reduce load is variable, but predictable and reliable
 - Their capacity to contribute to reliability or capacity is correlated with the most likely time it will be needed



Weather Sensitive Loads Drive Peak

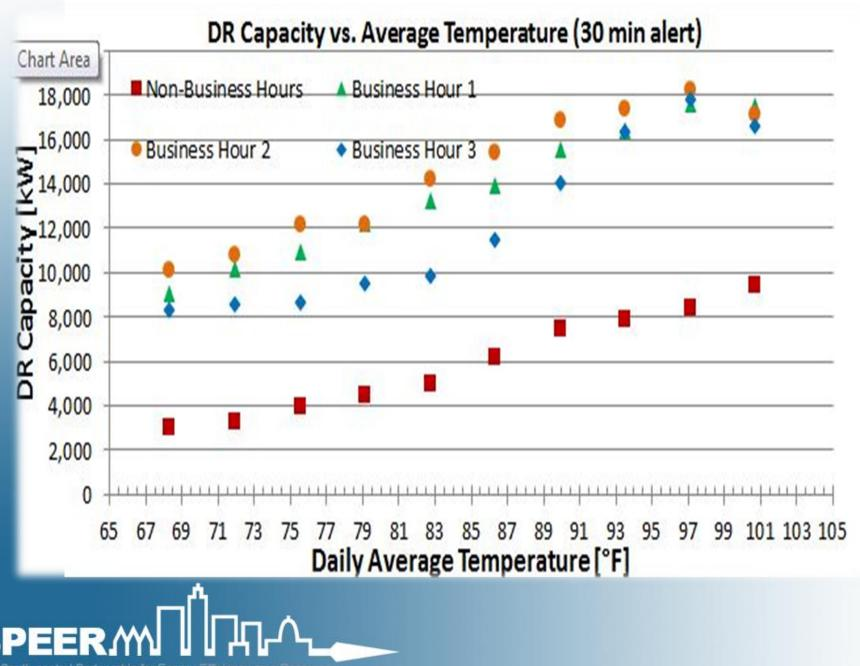


Wed., Aug. 3, 2011 5:00 PM ERCOT Load: 68,416 MW Temperature in Dallas: 109°

37,000 MW of weathersensitive load -- 54% of peak

- Customer class breakdown is for competitive choice areas; percentages are extrapolated for munis and co-ops to achieve region-wide estimate
- Large C&I are IDR Meter Required (>700kW)





ne South-central Partnership for Energy Efficiency as a Resourc

AMI Enables Cost-Effective M&V

- Most existing baselines were created for relatively stable industrial loads (Previous 5 of 10, high 3 of 5 days, etc.)
- All tend not to measure residential/weather sensitive loads well, and mostly under measure.
- SCE found even with day-of adjustment of 300% not accurate
- Nexant study found Control Group Protocols most accurate (Random Control Testing or Propensity Score Matched Groups)
- Option is "Like Days" Matching

