

ACEEE Market Transformation Zero Energy Roadmaps: A Path to Success April 3, 2017

Fran Boucher
EE Program and Policy
National Grid

Rhode Island




- National leader in EE ACEEE annual rankings
- Renewable energy: Late start, AMAZING commitment
- Created ZEB Road Map in 2016
- Recommendation for RI by 2036 (20 years)
 - Ramp to 100% ZEB construction in 2036
 - 10% of all existing converted to ZEB
 - Total 119 million sq. ft.

RI Zero Energy Buildings Task Force



Multidisciplinary group and advisors consisting of building professionals and government agencies with a focus on zeroenergy buildings (ZEBs).

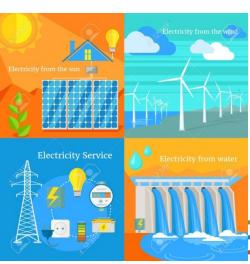
Most lacked real ZEB experience, but not talent.



Renewables Slam Dunk?



- RI Governor has Clean Energy Plan
- 1,000 MW of renewables generation in RI by 2020!
- Up from 138 Megawatts now
- ZEB Roadmap targets 974 MW for ZEB by 2036!!!!!!!!
- Need mechanisms to tie these RE to ZEB projects
 - REC's??
 - Work for Task Force



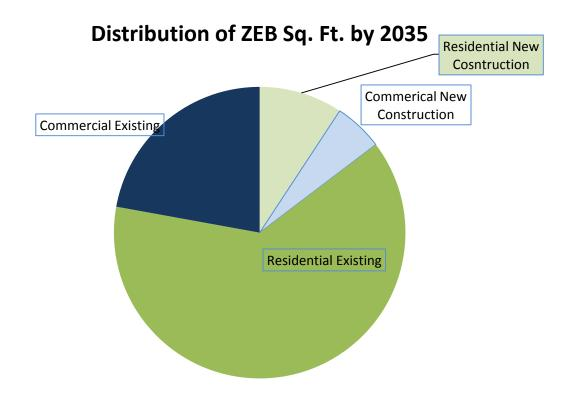
Roadmap and Codes



- Codes are fundamental in RI Roadmap
- RI business and government timid on energy code advancement
- State has endemic economic challenges
- Fear economic competition from neighbor states
- Insufficient resources / training for code officials
- New Stretch Code proposal only approximates IECC 2015
- ZEB code mandate supported by vast majority but unable to win consensus
- Code thinking must go beyond New Construction.

Rhode Island





Only 14% of Roadmap 2036 goal is New Construction!!!!!!!

ZEB Code Worries from Marketplace



- Too few examples of cost effectiveness
- Insufficient market demand
- Insufficient local <u>examples</u> on C&I
- Insufficient exchange of knowledge on residential
- Design professional and trade capability (for volume)

I'll believe it when I see (<u>a lot</u>) it.

Path to a ZEB Code for RI



- Long term ZEB Taskforce
- State Energy Office co-leaders
- Identifies need to transform code

The Plan

- Move demonstration projects
- Prove ZEB is economical / viable
- Promote public and private growth

Path to a ZEB Code for RI




- Codes are fundamental but
 - Passing codes typically require acceptance by market
 - Some market have too many questions / concerns
- <u>Utilities need to lead in education and demonstration efforts</u>
- Continue to lead with technical support and incentives
- Existing homes / buildings are the real need!





THANK YOU!






The following slides are extra support materials

A Different Perspective.....





Rhode Island



- National leader in EE ACEEE annual rankings
- RI Renewable Programs
 - Renewable Energy Growth Program
 - Renewable Energy Fund
 - Net Metering
 - Virtual Net Metering
 - Long-term contract standard for Renewable Energy
- GHG Goal reduce by 45% by 2035

Rhode Island

nationalgrid
HERE WITH YOU. HERE FOR YOU.

Currently: 138 MW Clean Energy

Governor Raimondo
1,000 MW
Clean Energy by 2020!



RI Zero Energy Buildings Task Force



Multidisciplinary group and advisors consisting of building professionals with a focus on zeroenergy buildings (ZEBs).



Discussions & Analysis



Need better image

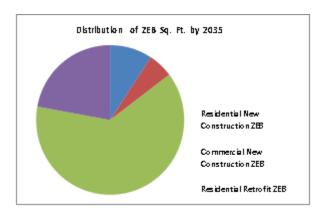


Figure 3: Break down of residential and commercial ZEB square feet to meet ZEB goals of white paper

Discussions & Analysis



Need better image

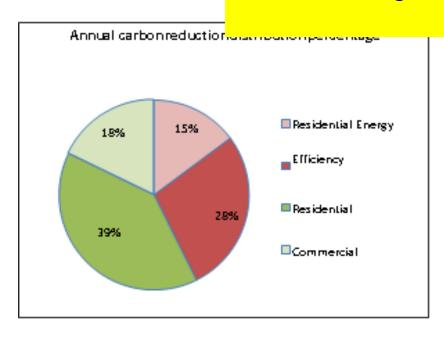


Figure 7: Carbon reduction contribution of ZEBs by sector

20 – Year Pathway to ZEBs



- Establish ZEBs as a State Priority to align with GHG goals
- Launch State-wide ZEB program
- Enhance utility's energy efficiency programs.
 - Integrate between EE and renewables

Top Down



- Why not codes immediately
 - Code officials not ready
 - RIBA not ready
 - Code impact
 - New cost benefit requirement for adoption of codes
 - Very weak economy
 - High unemployment
 - Strained State budgets

Bottom Up - Residential



- Continuation of strong EE programs
 - Existing homes
 - Retrofit
 - New Construction

	All Homes (without Code Plus)									
	2012		2013		2014		2015		2016	
	#	%	#	%	#	%	#	%	#	%
T1	245	66%	90	32%	46	28%	128	32%	94	31%
T2	122	33%	174	62%	108	66%	258	65%	198	64%
Т3	6	2%	17	6%	9	6%	9	2%	16	5%

Bottom Up - Residential





Next Steps



Top Down

